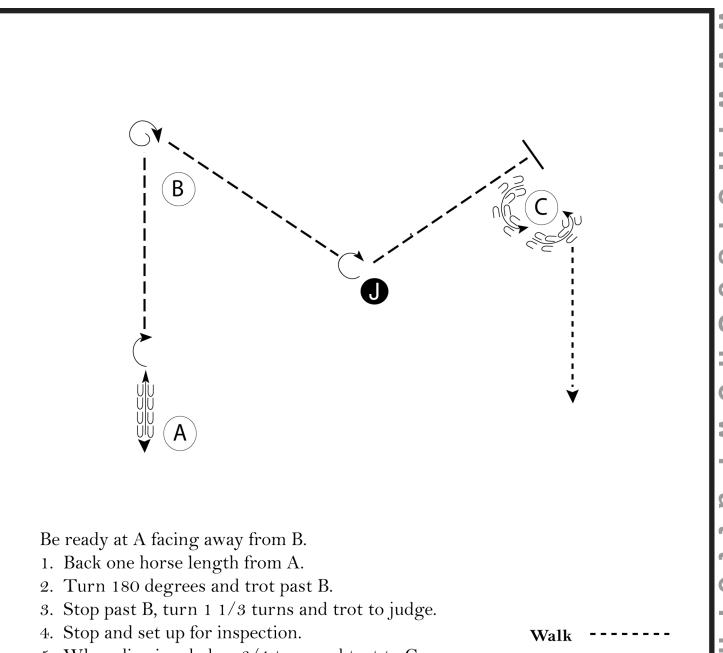
Ghent Masters

Showmanship

Show Date: 24/02/2024

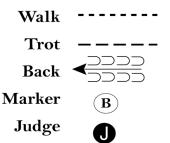


- 5. When dismissed, do a 3/4 turn and trot to C.
- 6. Stop at C. Back around C.

e Show P

S

7. Walk straight away from C to exit.

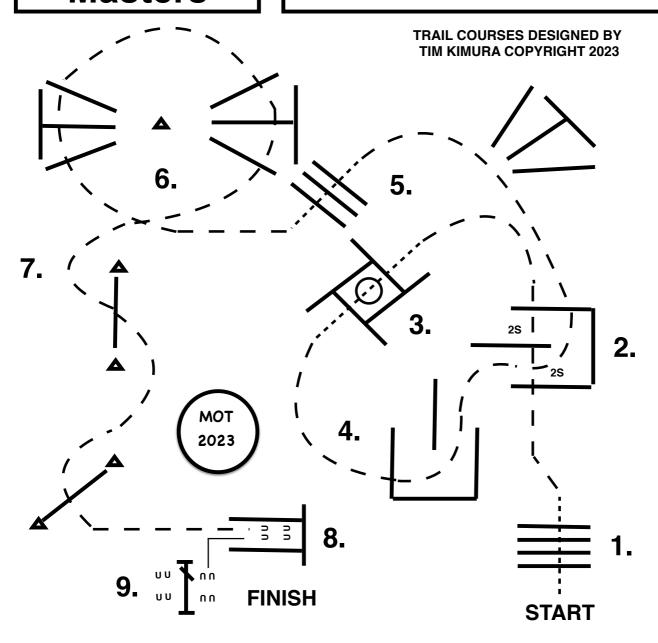


[S/3-24]

Pattern Provided by: BQHA

Ghent Masters

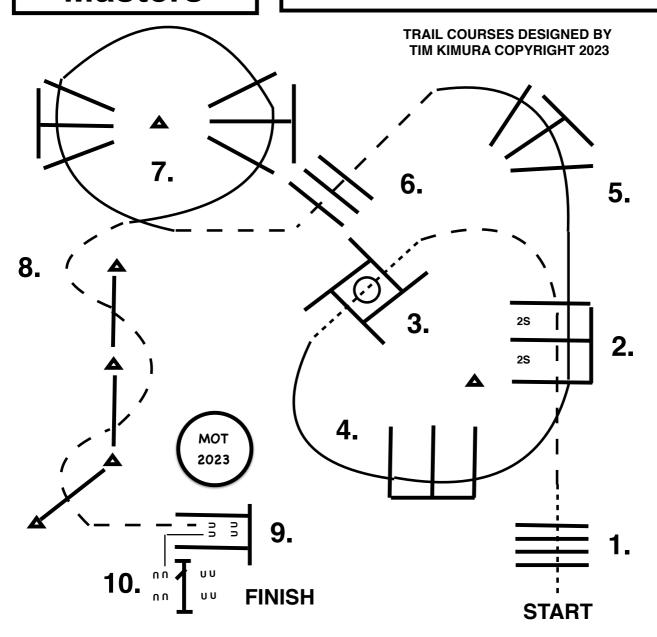
In Hand Trail



- 1. WALK OVER POLES.
- 2. JOG OVER POLES, JOG UP TO BOX.
- 3. WALK INTO BOX, EXECUTE A 360 TURN RIGHT, WALK OUT BOX.
- 4. JOG OVER AND JOG BETWEEN POLES.
- 5. STOP OR BREAK TO THE WALK, WALK OVER POLES.
- 6. JOG OVER POLES.
- 7. JOG THROUGH SERPENTINE, JOG OVER POLES.
- 8. JOG INTO CHUTE, BACK AROUND CORNER UP TO GATE.
- 9. WORK GATE OPEN LEFT HAND, WALK THROUGH AND CLOSE.

Ghent Masters

Trail

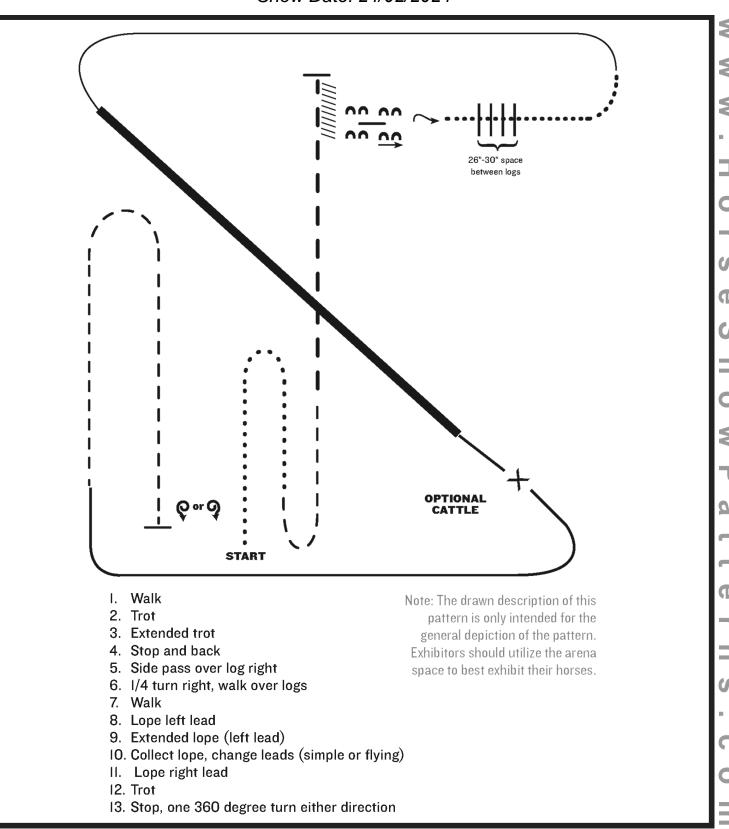


- 1. WALK OVER POLES.
- 2. JOG OVER POLES, JOG UP TO BOX.
- 3. WALK INTO BOX, EXECUTE A 360 TURN EITHER WAY, WALK OUT BOX.
- 4. LOPE OVER POLES (LEFT LEAD).
- 5. LOPE OVER POLES (LEFT LEAD).
- 6. BREAK TO THE JOG, JOG OVER POLES.
- 7. LOPE OVER POLES (RIGHT LEAD).
- 8. BREAK TO THE JOG, JOG THROUGH SERPENTINE, JOG OVER POLES.
- 9. JOG INTO CHUTE, BACK AROUND CORNER UP TO GATE.
- 10. WORK GATE OPEN RIGHT HAND, RIDE THROUGH AND CLOSE.

Ghent Masters

Ranch Riding

Show Date: 24/02/2024



[RR/AQHA-7]

Pattern Provided by: BQHA